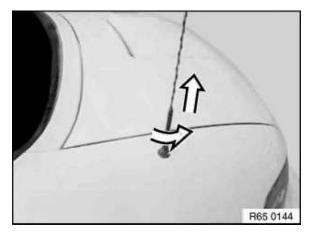

## 65 21 020 Removing and installing/replacing rear antenna (Z3 Roadster)


Removing left luggage compartment trim, refer to 51 47 151

Unfasten antenna rod.





Unfasten nut and pull antenna downward out of rubber grommet by twisting back and forth.



Loosen screws, pull off connector and remove antenna from bracket.