

## 63 21 180 Removing and installing/replacing left or right rear light (Z3 Roadster)



Up to 04/99:

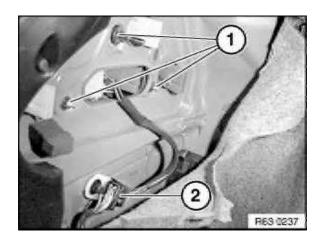
Unfasten nut and remove lamp socket.

Res 0114



Unfasten nut and pull out rear light.

From 04/99: Release nut (1) and remove trim (2).



Unscrew nuts (1). Disconnect plug connection (2) and pull out rear light.