

Removing and installing rear left or right lower section of side trim,


refer to 51 43 015



Version with Harman-Kardon Hifi system: Unfasten screws (1) and remove bracket (2). Replace screws (3).



Unfasten clip (1).



Unfasten nuts (1).

Tightening torque, refer to Technical Data 54 61 2AZ Unfasten screws (2).

Tightening torque, refer to Technical Data 54 61 3AZ Remove bracket (3) for rollover protection bar.