51 45 030 Removing and installing trim for instrument panel (Z3 Roadster, M Roadster,

Z3 Coupé, M Coupé)

Removing center console,

refer to 51 16 200

Removing airbag module on passenger side,

refer to 72 12 000

Removing complete instrument panel,

refer to 62 21 000

Unfastening switch for windshield wiper and indicator light from steering column,

refer to 61 31 040

Removing light switch,

refer to 61 31 028


Removing switch for headlight vertical aim control,

refer to 61 31 072


Removing plate for heating control,

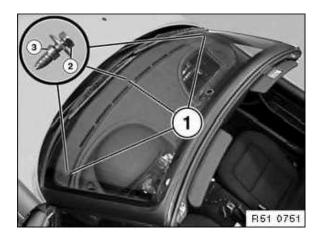
refer to 64 11 750

Unfasten left/right screws (1).



Unfasten screws (1) under center of ventilation grill.







Lift out finisher strips (1) and unfasten screws (2).

Installation:

Screw down screws (2) with spacer sleeve (3).



Lift instrument panel (1) upwards and backwards (A) and remove on passenger side (B).



Installation:

Slide on speed nuts (1).