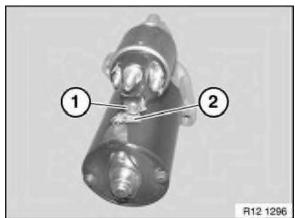
12 41 041 Replacing solenoid switch

Turn off ignition.

Remove starter motor.

Release nut (1).


Remove cable lug (2).




Caution!

Do not turn cable lug (2) while tightening down - risk of short circuit to starter motor housing.

Tightening torque, 12 41 4AZ.



Release screws (1).



Remove solenoid switch (1) and spring (2). Unhook pin (3).

Installation:

Check pin (3) for wear and apply grease.