



















□ Exterior mirror package: the mirrors can be folded in automatically using the integrated electric fold-in function (e.g. in a car wash), and can then be folded back into position at the touch of a button.



■ Ornamental front grille with chrome surround and black kidney slats (in the Z4 3.0si¹ the kidney slats come in silk matt graphite as shown.)



☐ Fog lights integrated into the front air dam. The foglamps provide extra safety in bad weather conditions (including heated exterior mirrors and front screenwasher nozzles).

(Standard on Z4 2.5i, Z4 2.5si and Z4 3.0si¹).



□ Xenon headlights for high and low beam, incl. light rings, with automatic range control and headlight washing system. For much better illumination of the road ahead in bad weather or poor visibility.



■ Side indicator in front side panel; integrated into the BMW emblem.



■ Brake-Force Display helps following drivers to judge your braking situation. Under full braking force, the illuminated surface of the brake lights increases. Traffic in the rear can immediately distinguish between light and full braking force – to the greater safety of everyone.



Headlight surrounds in black (standard on Z4 2.0i, Z4 2.5i and Z4 2.5si).

■ White indicator lights, an attractive detail lending your BMW Z4 an especially sporting look.



 $\label{eq:headlight surrounds} \ \ \text{in matt chrome (standard on Z4 3.0si1)}.$



☐ Headlight washing system: when the lights are on, the headlights are automatically cleaned in parallel with the windscreen whenever the right-hand steering column lever is activated.



☐ Park Distance Control (PDC) for the rear area; facilitates parking and manoeuvring in tight spaces. The distance between your car and any obstacle is indicated acoustically.



■ Soft top (closed): the generously lined soft top is a harmonious match for the sporting, dynamic design of the Z4 Roadster, and insulates the interior against noise and extremes of temperature. Available in Black, Grey and Dark Beige (see colour combination table).



■ Glass rear window, heated; scratch-proof rear window ensures optimal back vision at all times.



☐ Wind deflector reduces irritating drafts and annoying isolated turbulence in the shoulder and neck region; consisting of two panes securely fitted into the rollbars and a frame-based net spanning between them. If the net is not required, it can be stored in a special storage rack in the luggage compartment.



■ Manual roof operation, central lock for single-handed operation; thanks to the special folding mechanism no canopy or top lid is needed.

☐ Fully automatic roof operation, at the touch of a button the soft top opens/closes in approx. ten seconds. The soft top can also be operated via remote control (standard on Z4 3.0si).



☐ **Hardtop** in body colour. Equipped with integrated roof spoiler to reinforce the sporty appearance of the Z4 Roadster (available as Original BMW Accessory).



□ BMW light-alloy wheels star spoke 241 with mixed tyres, 8 J x 18 inch, 225/40 R 18 front tyres, 8,5 J x 18 inch, 255/35 R 18 rear tyres.



■ BMW light-alloy wheels cross-spoke styling 104, 7 J x 16 inch, 225/50 R 16 tyres (standard on Z4 2.0i, 2.5i and Z4 2.5si).



 $\hfill \square$ BMW light-alloy wheels star-spoke styling 102, 7 J x 16 inch, 225/50 R 16 tyres (available for Z4 2.0i, Z4 2.5i and Z4 2.5si).



 \square BMW light-alloy wheels star-spoke styling 105 with mixed tyres, 8 J x 17 inch at the front with 225/45 R 17 tyres, 8.5 J x 17 inch at the rear with 255/40 R 17 tyres.



 \square BMW light-alloy wheels star-spoke styling 200, 8 J x 17 inch with 225/45 R 17 tyres. (Standard on Z4 Roadster 3.0si and Z4 Coupé 3.0si).



 \square BMW light-alloy wheels double-spoke styling 135M, with mixed tyres, 8 J x 18 inch, 225/40 R 18 front tyres, 8.5 J x18 inch, 255/35 R 18 rear tyres.



 \square **BMW light-alloy wheels** turbine styling 201, 8 J x 17 inch with 225/45 R 17 tyres.



□ BMW light-alloy wheels star-spoke styling 108, composite design with mixed tyres, 8 J x 18 inch, 225/40 R 18 front tyres, 8.5 J x 18 inch, 255/35 R 18 rear tyres.



 \square BMW light-alloy wheels star-spoke 203 with mixed tyres, 8 J x 18 inch, 225/40 R 18 front tyres, 8.5 J x 18 inch, 255/35 R 18 rear tyres.



■ Sports steering wheel (diameter 358 mm), three spokes.

☐ Sports leather steering wheel, incl. gear lever knob and handbrake lever gaiters in leather (standard on Z4 2.5si and Z4 3.0si¹).



☐ Multifunction sports leather steering wheel, control of radio and telephone (optional) via integrated buttons.



☐ M leather steering wheel with multifunction, thick contoured rim for superb grip. Integral buttons for radio, CD player and telephone (optional) control.



□ Cruise control lets you store and maintain a chosen speed (for speeds of 30 km/h and higher). Activated via the left hand side steering column switch. Deactivated by applying the brakes. After accelerating the set speed is automatically resumed.



■ Standard seat "Sport" for driver and front passenger, deep moulded surface area, optimum lateral support in every driving situation provided by highly-contoured seat sides; wide range of settings even for taller people; individual adjustment for seat height and seat angle (shown here in Oregon leather Black).




☐ M sports seats for driver and front passenger, sporty design with integrated headrests; optimum lateral support in dynamic driving situations provided by highlycontoured seat sides; wide range of longitudinal settings; individual adjustment for seat height, thigh support and seat angle.



☐ Seat heating for driver and front passenger ensures a pleasantly warm seat surface within minutes (three settings) (standard on Z4 3.0si¹).



□ Electric seat adjustment, for driver's and passenger's seats, for easy adjustment of seat position, incl. memory function for driver's seat (three personalised positions can be stored for the settings of the driver's seat).



Driving Dynamic Control (sport mode), at the touch of a button, engine response to the accelerator becomes even more spontaneous. With the automatic gearbox, the sport program is engaged and gear shifts occur faster. Steering assistance is also reduced for improved feel of the road, and cruise control accelerates faster (standard on the Z4 2.5si and Z4 3.0si¹).



□ **6-speed automatic transmission with Steptronic,** Adaptive Transmission Management (ATM) and Shift/Interlock. Steptronic enables you to select gears manually, without the need for a clutch pedal (available on Z4 2.5i). Featuring additionally more sporting character and steering-wheel mounted gearshift paddles (available on Z4 2.5si and Z4 3.0si¹).



■ 6-speed manual transmission, makes for extremely dynamic driving. Smooth and optimally synchronized, it boasts precise, short throw gear shifts. Thanks to the close transmission ratio the engine is even more responsive to your own personal style of driving.



□ On-board computer provides data on average speed, average fuel consumption, range, time and outside temperature (standard on the Z4 2.5i, Z4 2.5si and Z4 3.0si¹).



- □ Navigation system Professional* with 16:9 screen and TV (optional), incl. BMW Business Radio with CD drive guiding you quickly and accurately to your destination with dynamic route planning.
- □ Navigation system Professional* incl. mobile phone preparation with Bluetooth interface for use of Telematics Services.



□ TV function for navigation system
Professional; the TFT screen can be used
as a TV set (incl. teletext) when the car is
parked. Can receive terrestrially broadcast
analogue and digital (DVB-T) transmissions.



□ Navigation system Business* incl.
route planning with monochrome LC display
integrated in the radio console (BMW
Business Radio, without CD drive); traffic
directions are provided exclusively by the
voice computer and arrows on the display.

- ¹ BMW Z4 Roadster and BMW Z4 Coupé.
- * Not available in all countries. Please consult your BMW partner.



■ Radio BMW CD, 4 x 25 watt power output, integrated CD drive, motorised CD insert/eject. The CD player can play MP3s from a CD.



□ Radio BMW Business CD, 4 x 25 watt power output, antenna diversity, integrated CD drive, motorised CD insert/eject, incl. MP3-decoder. Connection for BMW CD changer.



☐ **HiFi speaker system** with ten loudspeakers to provide a brilliant sound.

☐ HiFi system Professional, THXTM certified, with 430 watt amplifier, 7 band equaliser¹ and ten loudspeakers provides an excellent sound. New Carver technology produces an especially brilliant bass at low volume. In addition the system allows you to reproduce various acoustic sound types.



□ CD changer, incl. MP3 decoder, integrated into the storage compartment. The CD changer can hold up to six CDs (picture shows CD drive in combination with navigation system).



■ AUX-IN connection for an external audio source, e.g. for an MP3 player.



☐ Air conditioning, including microfilter, ensures comfortable climate conditions in the vehicle interior at any time of the year, with manual adjustment of air volume and air distribution. (Standard on Z4 2.5i, Z4 2.5si and Z4 3.0si²).



□ Automatic air conditioning, including
AAR, rapidly provides the desired climatic
conditions in the interior of the vehicle and
maintains the selected temperature, including
memory function for individual manual settings.
The integrated Automatic Air Recirculation
(AAR) ensures that pollutants in the air do not
enter the vehicle above a certain concentration.



Front armrest, ergonomic design (standard with design package "Active Sports", Full Leather "New England" or Leather "Oregon") (standard on Z4 3.0si²).



☐ Storage package for even greater comfort inside; comprises storage nets at the back of the seats and the transmission tunnel as well as two touch-operated cup holders below the air vents on the left and right hand side.

¹ Only available in combination with navigation system Professional. Not available in all countries. Please consult your BMW partner.

² BMW Z4 Roadster and BMW Z4 Coupé.



☐ Chrome Line interior anthracite lends your automobile the exclusive touch. Includes chrome inserts on the interior door handles, gear lever/selector and, on the Roadster, roll bars (standard on the Z4 3.0si¹).



■ Electric window lifts incl. comfort control also controlled by the key by pressing and holding the central locking button on the key when locking the vehicle, open windows automatically close.



☐ Preparation for mobile telephone with Bluetooth interface, incl. hands-free installation, charger connection and antenna. Snap-in adapter (Original BMW Accessory) connects a Bluetooth mobile phone, which can be operated, for example, via the multifunction steering wheel. Your BMW partner will be happy to inform you about recommended telephones.



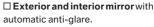
□ Voice control system for navigation system Professional. Voice computer can be activated at a press of a button on the sports leather steering wheel with multifunction, and telephone or navigation system can be controlled via voice direction.



■ Runflat Indicator detects drops in tyre pressure and warns the driver with an indicator light in the instrument panel. Should pressure drop dramatically over a short period, the driver is warned by an additional acoustic signal.0



☐ Interior mirror, automatic anti-glare (shown here); when the level of light from following vehicles reaches a predefined intensity the automatic anti-glare function is activated (is included in the interior lights package).





□ Rain sensor incl. automatic headlight control: when activated, the rain sensor automatically turns the wipers on and adjusts the wiper frequency according to the intensity of the rain. The headlights are automatically activated on dipped beam when daylight fades or when entering a tunnel.



□ Alarm system with radio remote control: in the event of an attempted break-in or any tampering with the vehicle the alarm emits an acoustic signal and switches on the hazard warning lights.



■ Central locking with electronic immobiliser incl. car and key memory² locking doors, luggage compartment, soft top and fuel filler cap as well as the storage compartment at the back between the seats; remote control with automatically recharging battery in the key.

¹ BMW Z4 Roadster and BMW Z4 Coupé.

 $^{^{2}}$ Your BMW partner can inform you about the numerous personal settings made possible with this equipment.

Equipment for BMW Z4 Coupé

☐ Standard equipment ☐ Optional equipment ☐ Optional equipment



■ Tailgate, generous opening; luggage compartment incl. roll cover to keep contents from general view.



■ Comfort opening: the luggage compartment cover opens in unison with the tailgate when in its extended position, for convenient access.



■ Luggage compartment with allround textile lining, illuminated and easy to access.



□ BMW Welt: Taking delivery of a car has always ranked among the best moments for any car driver. Now that moment can become a truly unforgettable day – at the new BMW Welt, the experience and delivery centre in Munich, Germany. Visit the Museum, tour the plant or explore the Technology studio: BMW Welt brings you the true fascination of BMW. Experience more online at www.bmw-welt.com.

Safety	Roadster Z42.0i		Roadster Z42.5si	Roadster Z43.0si	Coupé Z43.0si
Airbags:					
- Driver and front passenger airbags, seat occupancy detector for passenger airbag	-				-
- Side airbags for driver and front passenger	-				-
Brake force display	-	-			
Brakes:					
- Disc brakes, front, inner-vented	-				-
- Disc brakes, rear (inner-vented on 2.5si and 3.0si)	-			•	
Brake light, third	-	•		•	
$\textbf{Bumpers with aluminium impact absorbers} \ front and rear, fully regenerating from impacts of up to 4 km/h, deformation units at the front and rear absorbing impacts up to 15 km/h$	-	•		•	-
CBC (Cornering Brake Control)	-	•		•	
Central locking, locks doors, bootlid, fuel filler cap, storage compartment at the back between the seats, soft top (Z4 Roadster)	•	•	-	•	-
Child seat fastening, ISOFIX, on passenger seat (with airbag deactivation)					
Deformation zones at front and rear	-			•	
Dynamic Stability Control (DSC) with additional functions, incl. ABS, DBC and Dynamic Traction Control (DTC)	•	•	-	•	-
Roll-oversafetysystem		-	-	-	_
Safety belts, automatic with belt latch tensioner	-	•	•	•	
Side impact protection, integrated					

Exterior equipment	Roadster Z42.0i	Roadster Z42.5i	Roadster Z42.5si	Roadster Z43.0si	Coupé Z43.0si
Auxiliary indicator light in the front side panel, integrated into the BMW emblem		•	•	•	•
Exterior door handles in body colour					
Exterior mirrors in body colour, electrically adjustable, aspheric					
Hardtop ¹					_
Hardtop, preparation					_
Headlight surrounds in black		•		_	_
Headlight surrounds in chrome matt	-	_	_	•	
Metallic paintwork					
Model designation, deletion (at no extra cost)					
$\label{lem:continuous} \textbf{Ornamental front grille} \ with chrome surround and black kidney slats (in the Z4 3.0si the kidney slats come in silk matt graphite)$		•	-	•	-
Single exhaust pipe, oval		_	_	_	_
Softtop:					
-Black		•		•	_
-Dark Beige ²					_
-Grey ²					_
Twin exhaust pipe, circular	-		-		-
Variable softtop storage box		•		•	_
Whiteindicatorlights		•		•	-

 $^{^{\}rm 1}$ Available as original BMW Accessory. $^{\rm 2}$ At no extra cost.

Equipment packages		Roadster Z42.5i	Roadster Z42.5si	Roadster Z43.0si	Coupé Z43.0si
Exterior mirror package, incl. fold-in function and heated screen washer nozzles					
Smoker package (at no extra cost)					
Storage package incl. cup holders					

Wheels	Roadster Z42.0i	Roadster Z42.5i	Roadster Z42.5si	Roadster Z43.0si	Coupé Z43.0si
Runflattyres incl. runflat indicator		-	•	•	
Wheels1:					
-BMW light-alloy wheels star-spoke styling 102, 16"				_	_
-BMW light-alloy wheels cross-spoke styling 104, 16"		-	-	_	_
-BMW light-alloy wheels star-spoke styling 200, 17"					-
-BMW light-alloy wheels star-spoke styling 105 with mixed tyres, 17"					
-BMW light-alloy wheels turbine styling 201, 17"					
-BMW composite light-alloy wheels star-spoke styling 108 with mixed tyres, 18"					
-BMW light-alloy wheels double-spoke 135M with mixed tyres, 18"					
-BMW light-alloy wheels star-spoke styling 203 with mixed tyres, 18"					
-BMW light-alloy wheels star-spoke styling 241 with mixed tyres, 18"					

Interior design	Roadster Z42.0i	Roadster Z42.5i	Roadster Z42.5si	Roadster Z43.0si	Coupé Z43.0si
ChromeLineinterior					
Foot mats in velour			-		
Gear lever knob in leather (on 3.0si with clip in chrome anthracite)			-		
Instrument panel with speedometer and rev counter, fuel gauge and coolant temperature gauge		•		•	•
Interior trim:					
- Brushed Aluminium, Shadow, fine-grain	□ 2	□ 2	□2		
- Fine-wood trim Poplar Grain, light					
- Fine-wood trim Poplar Grain, brown					
-Silk matt graphite			-	_	_
Upholstery:					
- Cloth/Sensatec upholstery "Free Spirit"			-	_	-
-Leather/sports fibre upholstery "Active Sports"				_	-
-Full leather "New England"					
-Leather "Oregon"					

 $^{^1}$ All BMW light-alloy wheels include wheel security bolts. 2 In design options "Active Sports", full leather "New England" or leather "Oregon".

Transmission and technology	Roadster Z42.0i	Roadster Z42.5i	Roadster Z42.5si	Roadster Z43.0si	Coupé Z43.0si
4-cylinder in-line petrol engine with 4-valve technology		_	_	_	_
6-cylinderin-line petrol engine with 4-valve technology	_		•		
6-speed manual transmission			-		
6-speed automatic transmission with Shiftlock/Interlock and Adaptive Transmission Management, Steptronic	-		-	-	-
6-speed automatic transmission with Shiftlock/Interlock and Adaptive Transmission Management, Steptronic, sports character and steering wheel-mounted gearshift paddles	-	-			
Central arm rear axle	•				
Digital Motor Electronics (DME)			•		
Double-VANOS		•			
Driving Dynamic Control (sport mode)	-	_	-		
Electronic power steering		•	•		•
Emissions standard EU4					
Light-alloy cylinder head	-	•	-	-	
Light-alloy engine		•			
M sports suspension					
Multi-stage intake manifold		•	-	-	
Servotronic		•			
Single-jointspring strutfrontaxle		•		-	
Steering wheel column, adjustable for reach and height, manual		•			
Valvetronic					

Driver assistance	Roadster Z42.0i	Roadster Z42.5i	Roadster Z42.5si	Roadster Z43.0si	Coupé Z43.0si
Cruise control					
Park Distance Control (PDC)					

Lightandsight	Roadster Z42.0i	Roadster Z42.5i	Roadster Z42.5si	Roadster Z43.0si	Coupé Z43.0si
Courtesy light front centre with delay function		•		•	
Exterior and interior mirror with automatic anti-glare, heated					
Foglights		•		•	
Glass rear window, heated		•		•	
Headlight range control, automatic		•		•	
Headlightwashingsystem					
Heat insulation glass, green, front and side windows		•		•	
Interior lights package					
Interior mirror, automatic anti-glare					
Interior mirror, trapezoid-shaped		-		-	-
"LIGHTS ON" Warning				-	-
Rain sensor incl. automatic headlights control					
Windscreen washer nozzles on the bonnet, heated		-		-	
Windscreen with green shade band					
Xenon headlights, high and low beam					

Interiorfeatures	Roadster Z42.0i			Roadster Z43.0si	Coupé Z43.0si	
Airconditioning						
Automaticair conditioning						
Central soft top locking, integrated in the front centre of the soft top			-	_	_	
Gear lever and handbrake lever cover, leather			-			
Seats/seat comfort:						
- M sports seats for driver and passenger						
- Seat adjustment, electric, with memory function for driver's seat						
-Seat heating for driver and passenger					-	
-Standard seats "Sport" for driver and passenger					•	
Steering wheels:						
-M leather steering wheel						
-Sports steering wheel			-	_	_	
-Sports leather steering wheel			-		•	
-Sports leather steering wheel, with multifunction						
Sun blinds with vanity mirror, with slide covers for driver and front passenger						
Tool kit (integrated into the battery well)						
Twin-tone horn			-		•	
Warning triangle and first aid kit						

Comfort and interior equipment	Roadster Z42.0i	Roadster Z42.5i	Roadster Z42.5si	Roadster Z43.0si	Coupé Z43.0si
Alarmsystem					
Armrestatthefront	1	1	1		-
Electronic luggage compartment lock release, via switch in the interior or remote control in the carkey	•	•	-	•	-
Glove compartment, lockable	-		-		-
Luggage compartment light	-		-		-
Luggage compartment with textile lining, 240-260-litre capacity (Z4 Coupé 285–340 litres)	•	•	-	•	-
Remote control for central locking	•				-
Softtop operation:					
-Fully automatic					_
– Manual single-hand operation, central unlocking	-		-	_	_
$\label{thm:compartment} \textbf{Storage compartment at the rear between the seats} \ (approx.\ 8\ ltr), \ can be locked via central locking system. Storage compartments behind the seats (partially reduced space if CD-changer, navigation system or HiFi system is installed)$	•	•	•	•	•
Wind deflector					_
Window lifts, electric, with push/pull switches and trap release	-				

Communication, entertainment and information	Roadster Z42.0i	Roadster Z42.5i	Roadster Z42.5si	Roadster Z43.0si	Coupé Z43.0si
Navigation system*:					
- Business, incl. Radio BMW Business without CD drive, LC display integrated into the radio control panel					
- Professional, incl. Radio BMW Business CD, with fold-out 16:9 screen					
- Professional, with integrated Bluetooth mobile phone preparation, incl. BMW Assist*					
-TV function for navigation system Professional for analogue and digital broadcasts					
On-board computer		•		•	
Radio/audio:					
-6-disc CD changer					
-AUX-in connection		•			
-HiFi loudspeaker system					
-HiFi system Professional					
- Radio BMW Business CD					
- Radio BMW CD, incl. MP3-decoder		-			
Telephone:					
- Mobile telephone preparation with Bluetooth interface incl. BMW Assist*					
Voice control system					

 $^{^1}$ Included in design options "Active Sports", full leather "New England" or "Oregon" leather. * Not available in all countries. Please consult your BMW partner.

The models illustrated in this brochure show the specifications for the German market. In part, they include optional equipment and accessories not fitted as standard. According to the specific requirements of other markets, alterations in models, standard and optional equipment, as described in this brochure, may occur. For precise information on model features and the exact level of equipment, please contact your BMW partner. Subject to change in design and equipment.

© BMW AG, Munich/Germany. Reproduction, in part or in whole, only with written permission from BMW AG, Munich.

Weight		Roadster Z42.0i	Roadster Z42.5i	Roadster Z42.5si	Roadster Z43.0si	Coupé Z43.0si
Unladen EU ¹ k	g	1295	1345 [1375]	1360 [1395]	1385 [1415]	1395 [1425]
Max. permissible k	g	1520	1570 [1600]	1585 [1620]	1610 [1640]	1650 [1680]
Permitted load k	g	300	300	300	300	330
Permitted axle load, front/rear k	g	750/840	780/840	780/850	790/860	790/890

Engine ²	Roadster Z42.0i	Roadster Z42.5i	Roadster Z42.5si	Roadster Z43.0si	Coupé Z43.0si
Cylinders/valves	4/4	6/4	6/4	6/4	6/4
Capacity cc	1995	2497	2497	2996	2996
Stroke/bore mm	90.0/84.0	78.8/82.0	78.8/82.0	88.0/85.0	88.0/85.0
Max. output/rpm kW/rpm	110/6200	130/5800	160/6500	195/6600	195/6600
hp/rpm	150/6200	177/5800	218/6500	265/6600	265/6600
Max. torque/rpm Nm/rpm	200/3600	230/3500-5000	250/2750-4250	315/2750	315/2750
Compression ratio :1	10.5	11.0	11.0	10.7	10.7

Transmissions	Roadster Z42.0i	Roadster Z42.5i	Roadster Z42.5si	Roadster Z43.0si	Coupé Z43.0si
Standard transmission ratios I/II:1	4.32/2.46	4.32/2.46	4.32/2.46	4.35/2.50	4.35/2.50
III/IV:1	1.66/1.23	1.66/1.23	1.66/1.23	1.67/1.23	1.67/1.23
V/VI/R:1	1.00/0.85/3.94	1.00/0.85/3.94	1.00/0.85/3.94	1.00/0.85/3.93	1.00/0.85/3.93
Rear axle transmission ratio :1	3.38	3.38	3.38	3.23	3.46

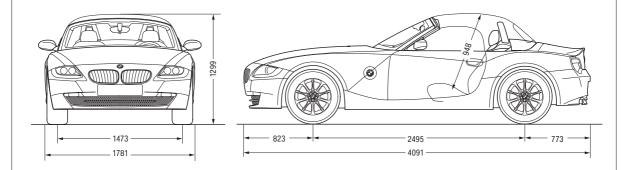
Performance		Roadster Z42.0i	Roadster Z42.5i	Roadster Z42.5si	Roadster Z43.0si	Coupé Z43.0si
Top speed	km/h	220	229 [225]	240 [238]	2504[2504]	2504 [2504]
Acceleration 0 –100 km/h	s	8.2	7.1 [7.7]	6.5 [6.9]	5.7 [6.0]	5.7 [6.0]
Acceleration 0-1000 m	s	29.3	27.6 [28.2]	26.5 [26.9]	25.2 [25.3]	25.2 [25.3]
Acceleration 80 – 120 km/h in 4th/5th gear (with standard transmission)	s	8.2/10.6	7.0/9.0	6.5/8.1	5.5/6.7	5.2/6.2

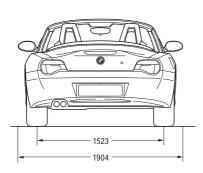
Fuel consumption ³	Roadster Z42.0i	Roadster Z42.5i	Roadster Z42.5si	Roadster Z43.0si	Coupé Z43.0si
Urban I/100	km 10.6	11.8 [12.0]	11.9 [12.4]	12.4 [12.7]	12.8 [12.7]
Extra-urban I/100	km 5.5	6.1 [6.3]	6.2[6.6]	6.2[6.5]	6.3 [6.5]
Combined I/100	km 7.4	8.2 [8.4]	8.3 [8.7]	8.5 [8.8]	8.7 [8.8]
CO ₂ emissions g/	km 176	197 [202]	199 [207]	204 [211]	207 [209]
Tank capacity approx.	I 55	55	55	55	55

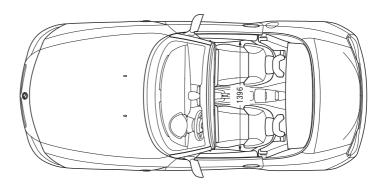
Wheels	Roadster Z42.0i	Roadster Z42.5i	Roadster Z42.5si	Roadster Z43.0si	Coupé Z43.0si
Tyre dimensions	225/50R16V	225/50 R 16 V	225/50 R 16 V	225/45 R 17 W	225/45 R 17 W
Wheel dimensions	7 J x 16	7 J x 16	7 J x 16	8Jx17	8 J x 17
Material	Light-alloy	Light-alloy	Light-alloy	Light-alloy	Light-alloy

Electrical system	Roadster Z42.0i	Roadster Z42.5i	Roadster Z42.5si	Roadster Z43.0si	Coupé Z43.0si
Battery capacity Ah	55	55	55	55	55
Alternator output A/W	110/1540	155/2170	155/2170	155/2170	155/2170
Explanation on footnotes can be found on the following page.					

BMW Z4 Roadster







 $All\,dimensions\,in\,the\,technical\,drawings\,are\,given\,in\,millimetres.\,Luggage\,capacity\,up\,to\,260\,litres\,(VDA\,measurement).$

Fuel consumption and ${\rm CO_2}$ emissions may vary by country. Figures in [] apply to models with 6-speed automatic transmission.

¹ Figures are based on a 90% fill-up, driver's weight of 68 kg and 7 kg of luggage. Unladen weight applies to vehicles with standard equipment. Optional extras may increase these figures.

²The BMW Z4 engines are designed to run on RON 98 fuel. They may be run on RON 91 fuel with a


Possible decrease in engine output.

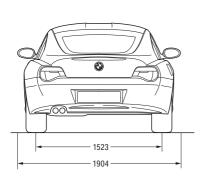
3All BMW Z4 engines conform to the EU4 emission standard. Fuel consumption is determined according to the ECE combined driving cycle in which approx. one third of the distance covered is

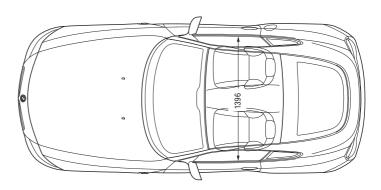
in urban traffic and two thirds are extra urban driving. CO2 emissions are measured in addition to fuel consumption.

⁴Electronically limited.

BMW Z4 Coupé







All dimensions in the technical drawings are given in millimetres. Luggage capacity up to 340 litres (VDA measurement).

BMW Recycling.

Your BMW is the product of a comprehensive recycling concept. But what exactly does that mean in practice? It means that all the requirements of recycling are taken into account from the start, in the initial development of a BMW. One example is the choice of materials carefully selected to preserve resources and ensure efficient recycling compatible with the environment. Each BMW is designed and built for simple and economic recycling after its – long – running life. We have been collecting the know-how required for this purpose ever since 1994 at the unique BMW Recycling and Dismantling Centre (RDC) near Munich. Please contact your BMW partner on all matters regarding your end-of-life vehicle. He will be happy to advise you.

More about BMW



www.bmw.com